

Visual Style Guide

05.12.2025 - V5

Table of Contents

Outlined in this guide are the elements that make up the core EFMP & Me visual identity. This guide aligns with the Military OneSource brand to create a cohesive look across the sites.

01. Logo

02. Typography

03. Colors

04. Iconography

05. Photography

The logo was created to brand the EFMP & Me website. This is the preferred full-color treatment of the logo.





01.1 Logo - One Color

This is the preferred one-color treatment of the logo. The one-color logo should be used sparingly.

One-Color Logo on white background





Reverse One-Color Logo

on dark background



HEX #ffffff
RGB 255 255 255

01.2 Logo - Minimum Size



Use the measurement here as the absolute minimum size the logo can be shown and still maintain legibility. Use the pixel resolutions for screen-based presentations.

01.3 Logo - Minimum Margin of Clearance



To preserve the integrity of the logo, always present the logo artwork with minimum clear space intact. Minimum clear space on all sides of the logo is equal to half the height of "EFMP & ME." Do not place text or other design elements within this minimum clear space.



Do not remove, reposition, crop or obscure any part of the logo.



Do not change the color(s) of the logo.



Do not apply the logo to visually competitive backgrounds or patterns.



Do not skew, stretch or distort the mark. Logo artwork may be resized proportionally, providing that the final size is legible (see minimum size restrictions).

Work Sans is used for all the typography on the EFMP & Me site. The following font weights are used on the site: Bold and Regular.

Work Sans Bold:

Work Sans

ABCDEFGHIJKLMNOPQRSTUVWXYZ abcdefghijklmnopqrstuvwxyz 1234567890|!@#\$%&*()?

Work Sans Regular:

Work Sans

ABCDEFGHIJKLMNOPQRSTUVWXYZ abcdefghijklmnopqrstuvwxyz 1234567890|!@#\$%&*()?

02.1 Typography - Styles

Desktop:

Title

Font-size: 48px Line-height: 48px

Heading 1

Font-size: 36px Line-height: 40px

Heading 2

Font-size: 28px Line-height: 32px

Checklist Title

Font-size: 20px Line-height: 24px

Paragraph

Font-size: 16px

Line-height: 24px or 1.5em

Mobile:

Title

Font-size: 38px Line-height: 42px

Heading 1

Font-size: 30px Line-height: 34px

Heading 2

Font-size: 22px Line-height: 26px

Checklist Title

Font-size: 18px Line-height: 22px

Paragraph

Font-size: 14px

Line-height: 21px or 1.5em

Main Colors:

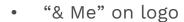
HEX #194867 RGB 25 72 103

- Headings
- Icons
- Buttons
- Drop-downs

HEX #005ea2 **RGB** 0 94 162

- Linked text
- Checked boxes
- Selected radio buttons

HEX #5aa3d2 **RGB** 90 163 210



Accent lines

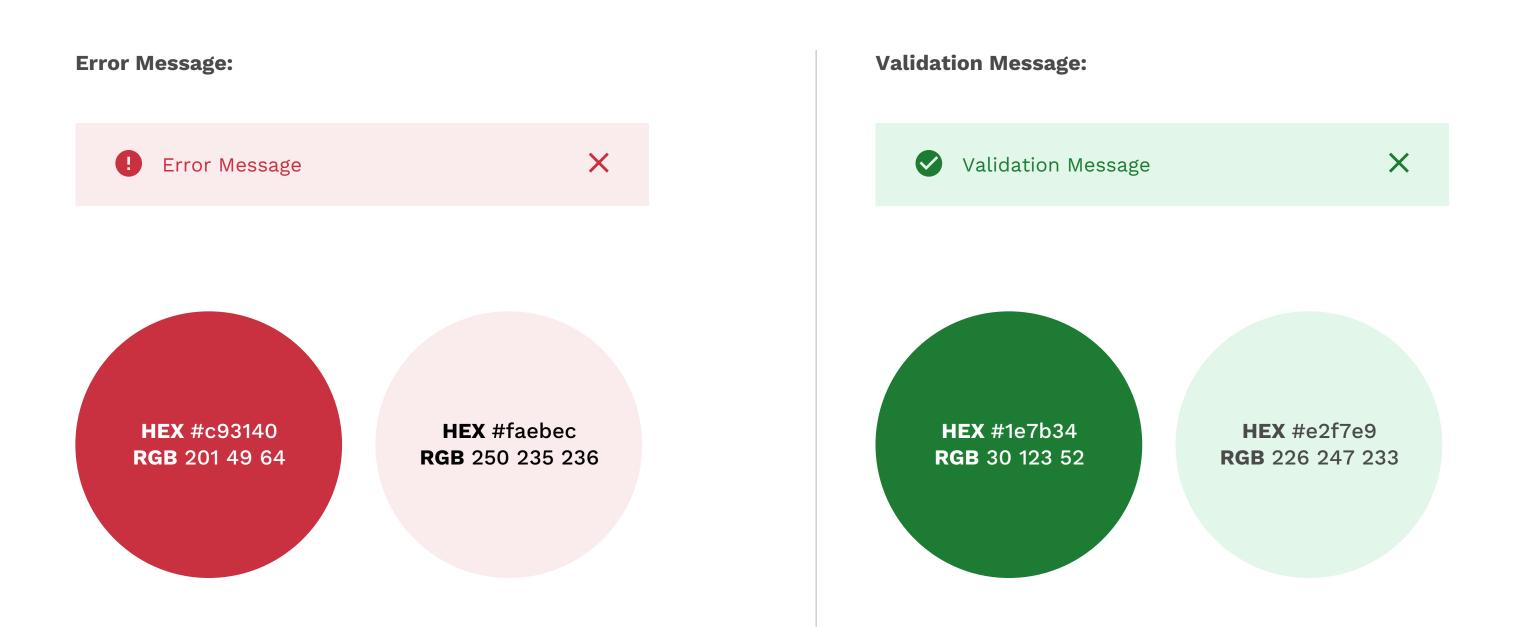
HEX #657581 **RGB** 101 117 129

- Radio buttons
- Checkboxes

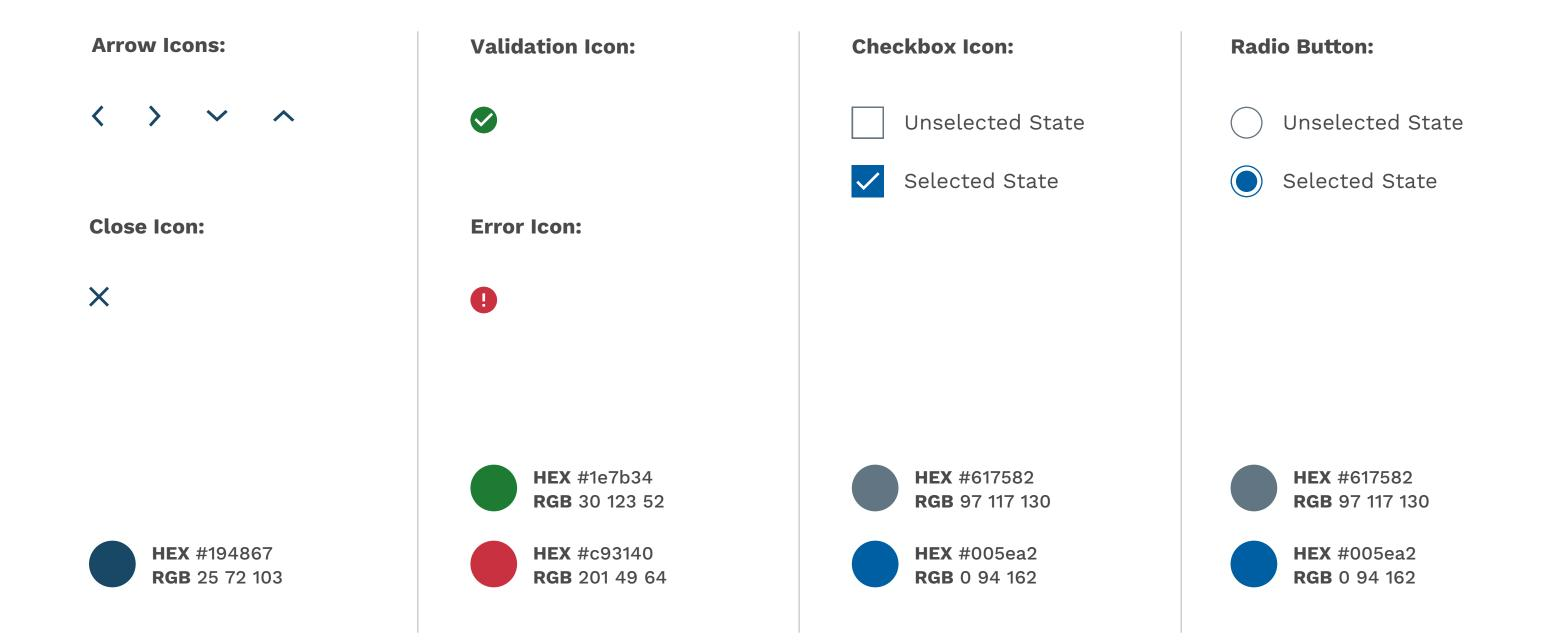
HEX #4a4a4a **RGB** 74 74 74

- Paragraph text
- Radio button copy
- Checkbox copy

03.1 Colors - Errors & Validations



04. Iconography



05. Photography

The use of photography on the site is limited in order to bring focus to the task at hand or the checklist content.

Home - Hero Background Image (Source: DVIDS)



Photo selection shouldn't feel staged, posed or cliché like commercial stock photography. It should depict military families in a realistic, authentic way.

Typically any personally identifying features, such as name tags or unit patches, should be digitally removed to protect the identity of the individual.

All photos require alt tags and proper metadata when being uploaded to Liferay.

